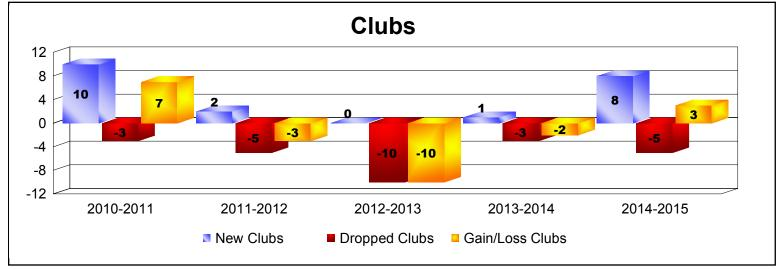
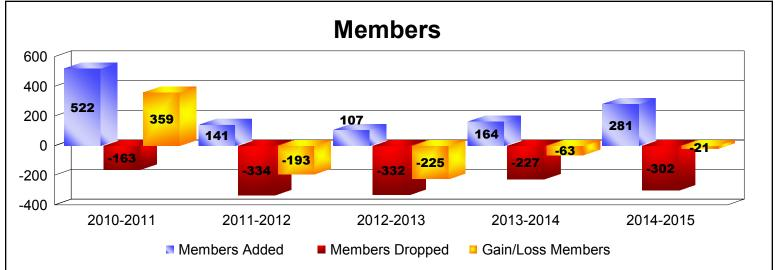
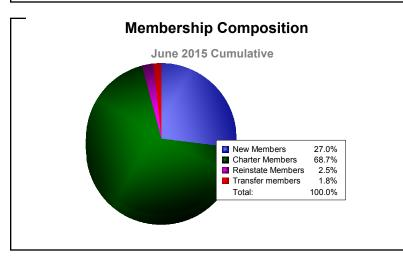
District B 6

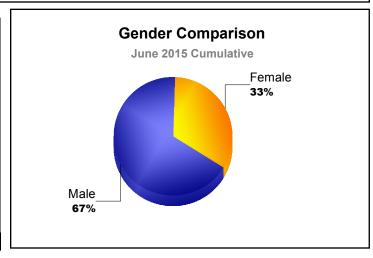
As of June 2015 Cumulative

Year	New Clubs	Dropped Clubs	Gain/ Loss Clubs	New Members	Charter Members	Reinstate Members	Transfer Members	Total Member Added	Total Members Dropped	Gain/ Loss Members
2010-2011	10	-3	7	136	328	57	1	522	-163	359
2011-2012	2	-5	-3	78	52	9	2	141	-334	-193
2012-2013	0	-10	-10	58	2	47	0	107	-332	-225
2013-2014	1	-3	-2	57	52	52	3	164	-227	-63
2014-2015	8	-5	3	76	193	7	5	281	-302	-21
Average	4	-5	-1	81	125	34	2	243	-272	-29









MBR0065 Page 1 of 1 7/23/2015 9:08:11AM